

## Brisbane Mining Energy and Minerals Conference March 2022

# **Important information**

This presentation has been prepared by AIC Mines Limited (ABN 11060156452) ("the Company" or "AIC Mines") to provide summary information about AIC Mines and its activities at the date of this presentation. The information contained in this presentation does not purport to be complete, and it should be read in conjunction with AIC Mines' other periodic and continuous disclosure announcements lodged with the Australian Securities Exchange, which are available at www.asx.com.au or www.aicmines.com.au.

The presentation should not be construed as an offer or invitation to subscribe for or purchase securities in AIC Mines.

The information contained in this document has been prepared in good faith by AIC Mines, however no guarantee, representation or warranty expressed or implied is or will be made by any person (including AIC Mines and its affiliates and their directors, officers, employees, associates, advisers and agents) as to the accuracy, reliability, correctness, completeness or adequacy of any statements, estimates, options, conclusions or other information contained in this document.

To the maximum extent permitted by law, AIC Mines and its affiliates and their directors, officers employees, associates, advisers and agents each expressly disclaims any and all liability, including, without limitation, any liability arising out of fault or negligence, for any loss arising from the use of or reliance on information contained in this document including representations or warranties or in relation to the accuracy or completeness of the information, statements, opinions, forecasts, reports or other matters, express or implied, contained in, arising out of or derived from, or for omissions from, this document including, without limitation, any financial information, any estimates or projections and any other financial information derived therefrom.

Statements in this document are made only as of the date of this document unless otherwise stated and the information in this document remains subject to change without notice. No responsibility or liability is assumed by AIC Mines or any of its affiliates for updating any information in this document or to inform any recipient of any new or more accurate information or any errors or mis-descriptions of which AIC Mines and any of its affiliates or advisers may become aware.

#### Forward looking statements

Certain information in this document refers to the intentions of AIC Mines, but these are not intended to be forecasts, forward looking statements or statements about the future matters for the purposes of the Corporations Act or any other applicable law. The occurrence of the events in the future are subject to risk, uncertainties and other actions that may cause AIC Mines' actual results, performance or achievements to differ from those referred to in this document. Accordingly, AIC Mines and its affiliates and their directors, officers, employees and agents do not give any assurance or guarantee that the occurrence of these events referred to in the document will actually occur as contemplated.

Statements contained in this document, including but not limited to those regarding the possible or assumed future costs, performance, dividends, returns, revenue, exchange rates, potential growth of AIC Mines, industry growth or other projections and any estimated company earnings are or may be forward looking statements. Forward-looking statements can generally be identified by the use of words such as 'project', 'foresee', 'plan', 'expect', 'aim', 'intend', 'anticipate', 'believe', 'estimate', 'may', 'should', 'target' or 'will' or similar expressions. These statements relate to future events and expectations and as such involve known and unknown risks and significant uncertainties, many of which are outside the control of AIC Mines. Actual results, performance, actions and developments of AIC Mines may differ materially from those expressed or implied by the forward-looking statements in this document.

Such forward-looking statements speak only as of the date of this document. There can be no assurance that actual outcomes will not differ materially from these statements. To the maximum extent permitted by law, AIC Mines and any of its affiliates and their directors, officers, employees, agents, associates and advisers:

- disclaim any obligations or undertaking to release any updates or revisions to the information to reflect any change in expectations or assumptions;
- do not make any representation or warranty, express or implied, as to the accuracy, reliability or completeness of the information in this document, or likelihood of fulfilment of any forward-looking statement or any event or results expressed or implied in any forward-looking statement; and
- disclaim all responsibility and liability for these forward-looking statements (including, without limitation, liability for negligence).

#### No new information or data

Information relating to exploration results is extracted from recent ASX announcements released by AIC Mines. The Company confirms that it is not aware of any new information or data that materially affects the information included in these announcements.

#### Authorisation

This presentation has been approved for issue by, and enquiries regarding this report may be directed to Aaron Colleran, AIC Mines Managing Director - email info@aicmines.com.au



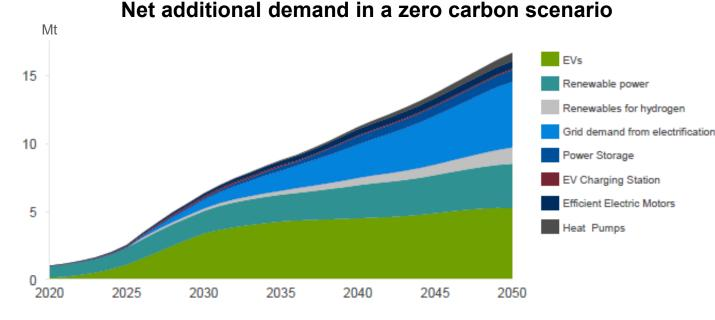
# **Company overview**

An experienced Board and Management team building a new Australian midtier copper and gold miner through exploration, development and acquisition

ASX Code	A1M
Share Price <sup>1</sup>	\$0.68
Shares on Issue	308.7M
Market Capitalisation	\$209.9M
Cash <sup>2</sup>	\$29.3M
Listed Investments <sup>2</sup>	\$0.8M
Enterprise Value	\$179.8M

Board of Directors					
Josef El-Raghy	Chairman				
Aaron Colleran	Managing Director				
Brett Montgomery	Non-Executive Director				
Tony Wolfe	Non-Executive Director				
Jon Young	Non-Executive Director				
Substantial Sharehold	ers				
FMR Investments	26.0%				
Directors	13.9%				
Brahman Pure Alpha	5.8%				

## Macro environment A great time to be one of the few junior copper producers listed on the ASX with strong demand and price outlook for copper



Net demand after deducting copper consumption using traditional technologies in these segments. Net zero carbon scenario is an internal based view where development countries reach net zero emissions by 2050, large emerging markets, including China, by 2060 and all other countries by 2070. Average intensity data from International Copper Association (ICA). Graphic sourced from Rio Tinto Investor Seminar presentation 20 October 2021

## Decarbonisation – a new paradigm for copper demand

- Rapid electrification of grid adds ~5Mt in copper demand by 2050.
- Solar and wind generation consume ~3-6 tonnes of copper per MW respectively vs ~1 tonne per MW for thermal power.
- Electric vehicles contain ~80kg of copper vs 20kg in an internal combustion engine.
- Additional demand expected to account for over one quarter of total demand in the net zero carbon scenario.



# **AIC Mines**

#### A growth company leveraged to the copper price and exploration success

- All assets located in mining friendly jurisdictions.
- Operating foothold established in the Mt Isa – Cloncurry region, one of the most significant copper producing regions in the world.
- Building a portfolio of mines through exploration, development and acquisition.






## Eloise Copper Mine Mining and Processing

- AIC acquired Eloise from private company FMR Investments on 1 November 2021.
- An exceptional first two months of ownership produced 2,306t of payable copper at an AISC of A\$3.05/lb and AIC of A\$3.29/lb for November and December 2021<sup>1</sup>.
- Delivered immediate strong cashflow generated net revenue of \$25.0M and operating cashflow of \$11.4M for November and December 2021.
- An underground mine accessed via decline.
- Ore is processed by conventional crushing, grinding and sulphide flotation to produce a Cu-Au-Ag concentrate.
- Processing achieves high copper recoveries (generally ~95%) and produces a high-quality concentrate.
- AIC is targeting an annual production rate from Eloise of approximately 12,500t Cu and 6,500oz Au<sup>2</sup>.

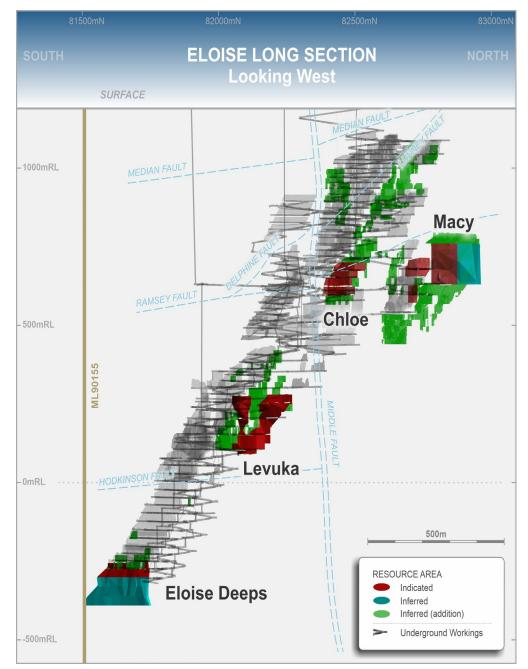


 AISC and AIC excluded TCRC and Shipping costs for December Qtr
Production target is based on 100% current JORC compliant Ore Reserves, recent mining and metallurgical performance, and forecast operational capital and operating cost structures.



#### **Eloise Copper Mine** Ore Reserves and Mineral Resources

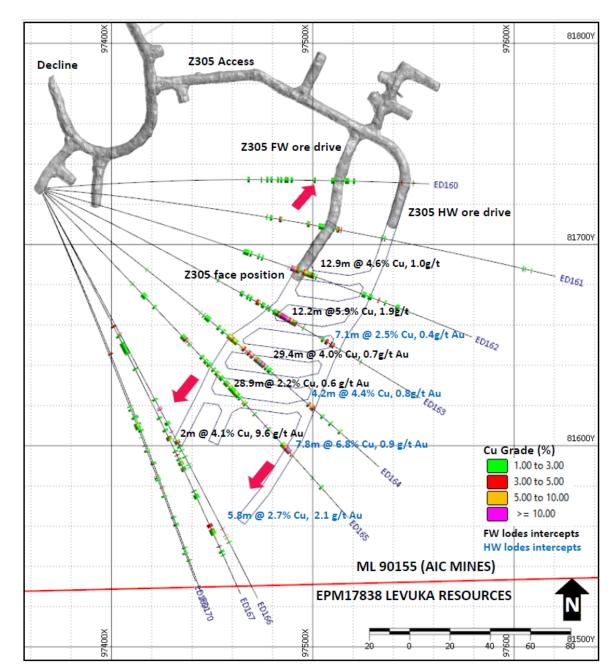
- Current Ore Reserves contain 30,300t of copper and 26,700oz of gold<sup>1</sup>.
- The orebody is remarkably consistent and continuous.
- The previous owner did not drill-out a large resource inventory ahead of production and successfully operated on a 12-18 month drilled resource inventory.
- Increasing Ore Reserves in a capital efficient manner is one of AIC's strategic objectives.
- Current mineral resources contain 103,500t of copper and 93,300oz of gold<sup>1</sup>.





### **Eloise Copper Mine** Ore Reserves and Mineral Resources

- Currently drilling in the Deeps area upgrading Inferred Resources to Indicated.
- Drilling has returned excellent results<sup>1</sup> confirming the grade and width estimates in the resource model:
  - ED162 12.9m (12.2m ETW ) grading 4.6% Cu and 1.0g/t Au
  - ED163 12.2m (11.6m ETW) grading 5.9% Cu and 1.9g/t Au
  - ED163 7.1m (6.7m ETW) grading 2.5% Cu and 0.4g/t Au
  - ED164 29.4m (27.9m ETW) grading 4.0% Cu and 0.7g/t Au
  - ED164 4.2m (4m ETW) grading 4.4% Cu and 0.8g/t Au
  - ED165 7.8m (7.4m ETW) grading 6.8% Cu and 0.9g/t Au





## Eloise Copper Mine Development

- Development in the Deeps z305 Level, currently the deepest level of the mine, correlates well with the Mineral Resource estimate<sup>1</sup>.
- Production from the Deeps z305 sub-level cave commenced in March 2022.
- We will draw approximately 330,000t grading 2.4% Cu from this level.

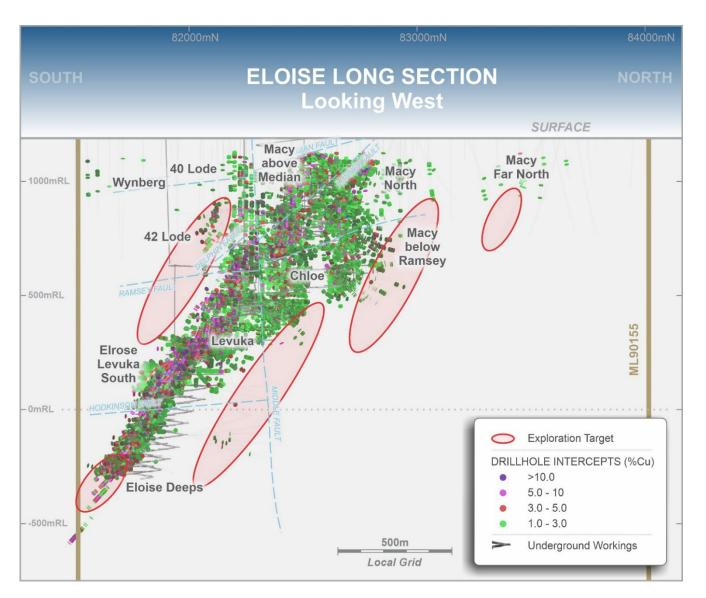




## Eloise Copper Mine Significant exploration upside

- AIC's exploration strategy for Eloise will target both extensions to the known resource areas and the discovery of new lodes.
- Outside of the defined Mineral Resource area, there are 10 zones identified as priority drilling targets. These areas contain widespaced drilling intercepts of promising tenor (nominally >2% Cu).
- Immediate potential extensions to the known resources include:
  - Levuka
  - Chloe
  - Macy / Macy North
  - Eloise Deeps
  - 42 Lode

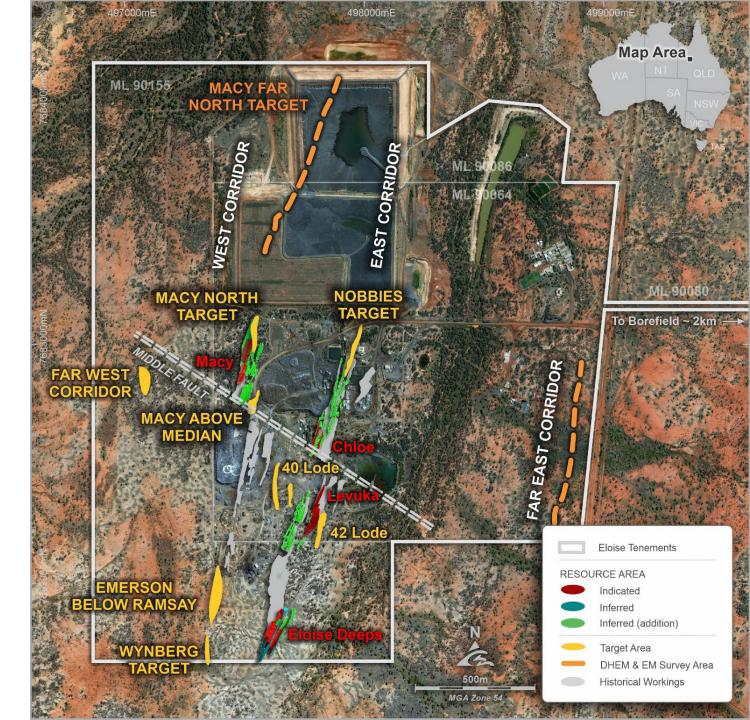




### **Eloise Copper Mine** Significant exploration upside

- The exploration potential of the Eloise tenement holding was one of the main features that attracted AIC to the acquisition.
- AIC is planning to increase both surface and underground drilling and is confident of significantly increasing the resource.
- The search for new satellite deposits has numerous target areas:
  - Macy Far North
  - Wynberg
  - Emerson (below Ramsay)
  - Nobbies
  - Far West Corridor
  - Far East Corridor





## **Exploration projects** Exploring for gold and copper

#### Lamil Joint Venture

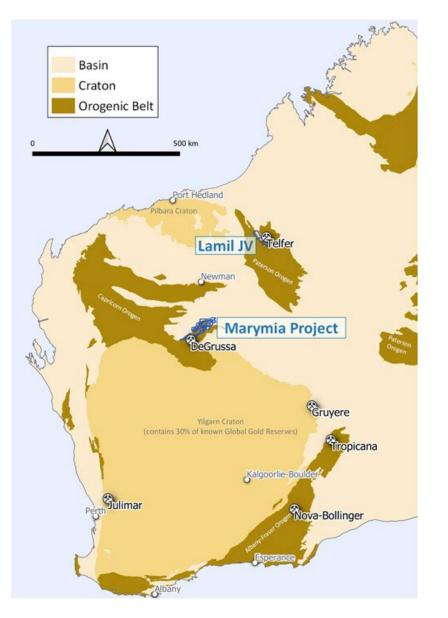
- 1,280km<sup>2</sup> tenement package located 30km west of the world-class Telfer Gold-Copper Mine.
- Displays all the ingredients required to host a Telfer-style deposit.

#### Marymia Project

- 3,600km<sup>2</sup> tenement package predominantly 100% owned.
- Prospective for gold and copper.
- Strategically located within trucking distance of the Plutonic Gold Mine and the DeGrussa Copper-Gold Mine.

#### **Delamerian Project**

- Strategic 4,280km<sup>2</sup> tenement package located in western NSW.
- A cratonic margin setting analogous to the Paterson Province and Albany-Fraser Belt.





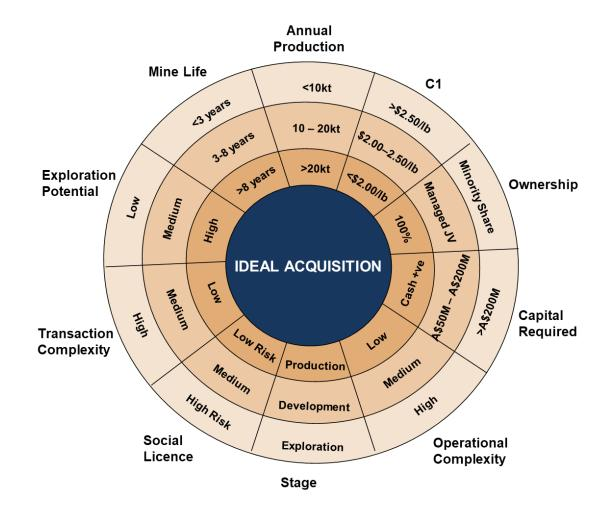
## **Growth strategy** A disciplined acquisition strategy

# Build a portfolio of mines through exploration, development *and* acquisition

 Our strategy is to target late-stage Australian gold and copper projects where we can add value through exploration and development.

#### Portfolio approach

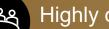
- Start small.
- Use stepping stones.
- Use the benefits of diversity to deliver reliable results.
- Continue to improve the average asset quality of the portfolio.
- Continue to fill the development pipeline.











Highly credentialed and heavily invested team



A new junior copper miner with strong free cashflow to add value through exploration success, resource growth, operational reliability and regional consolidation



A great time to be a copper producer – strong demand and price outlook



Committed to high impact exploration – momentum to be maintained at Lamil and Marymia projects



Continuing to review new projects with the aim of building a portfolio of Australian copper and gold mines through exploration, development and acquisition






**Eloise Overview** 

Mineral Resource & Ore Reserve



#### Eloise Copper Mine Overview

Location	60km SE of Cloncurry and 155km ESE of Mt Isa			
Tenements	Mining leases covering 505.9 ha			
Mineralisation	Iron Sulphide Copper Gold (ISCG).			
History	Commissioned in 1996. Has mined approximately 12.5Mt of ore grading 2.8% Cu and 0.8g/t Au to produce 339,000t Cu and 167,000oz Au in concentrate.			
Mineral Resources	103,500t Cu and 93,300oz Au			
Ore Reserves	30,300t Cu and 26,700oz Au			
Mining Method	The upper levels of the mine are extracted by longhole open stoping and the deep levels are extracted by sublevel caving			
<b>Operating Structure</b>	Owner-miner with contractor for underground development			
Processing Method	Conventional crushing, grinding and sulphide floatation circuit			
Processing Capacity	750ktpa processing capacity			
Recovery	94 – 95% Cu			
Concentrate production	45 - 50ktpa grading 27% Cu and 4g/t Au. No deleterious elements.			
Royalties	Queensland State royalty. No other royalties.			
Workforce	Approx. 150 employees and 60 contractors. FIFO. On site accommodation.			
Power	On site diesel generators (owned).			
Water	Established bore field with annual allocation of 355ML and current annual consumption of approximately 200ML.			





# **Eloise Mineral Resource and Ore Reserve**

Eloise Mineral Resources and Ore Reserves are reported and classified in accordance with the JORC Code (2012).

Further information is provided in the ASX announcement released by AIC Mines "Transformational Acquisition - AIC to Acquire the Eloise Copper Mine" dated 31 August 2021 and "Significant Increase in Mineral Resources at Eloise Copper Mine" dated 14 December 2021.

The Ore Reserves Estimate is reported using a 1% Cu cut-off (above 0mRL) and 1.5% Cu (below 0mRL).

Tonnages have been rounded to the nearest 1,000 tonnes.

Eloise Mineral Resource as at 30 June 2021							
Resource Category	Tonnes	Cu Grade (%)	Au Grade (g/t)	Contained Copper (t)	Contained Gold (oz)		
Measured	-	-	-	-	-		
Indicated	1,308,000	2.5	0.7	32,500	28,500		
Inferred	3,134,000	2.3	0.6	71,000	64,800		
Total	4,442,000	2.3	0.7	103,500	93,300		

Eloise Ore Reserve as at 30 June 2021							
Reserve Category	Tonnes	Cu Grade (%)	Au Grade (g/t)	Contained Copper (t)	Contained Gold (oz)		
Proved	-	-	-	-	-		
Probable	1,424,000	2.1	0.6	30,300	26,700		
Total	1,424,000	2.1	0.6	30,300	26,700		

#### **Competent Person Statements**

The information in this presentation that relates to the Eloise Mineral Resource is based on information, and fairly represents information and supporting documentation compiled by Matthew Thomas who is a member of the Australasian Institute of Mining and Metallurgy and has sufficient experience which is relevant to the style of mineralisation and type of deposit under consideration and to the activity which they have undertaken to qualify as a Competent Person as defined in the JORC Code. Mr Thomas is a full-time employee of AIC Copper Pty Ltd and is based at the Eloise Mine. Mr Thomas consents to the inclusion in this report of the matters based on his information in the form and context in which it appears.

The information in this presentation that relates to the Eloise Ore Reserve is based on information, and fairly represents information and supporting documentation compiled by Benjamin McInerney who is a member of the Australasian Institute of Mining and Metallurgy and has sufficient experience which is relevant to the style of mineralisation and type of deposit under consideration and to the activity which he has undertaken to qualify as a Competent Person as defined in the JORC Code. Mr McInerney is a full-time employee of AIC Copper Pty Ltd and is based at the Eloise Mine. Mr McInerney consents to the inclusion in this report of the matters based on his information in the form and context in which it appears.

The information in this presentation that relates to Marymia and Lamil Geological Data and Exploration Results is based on, and fairly represents information compiled by Michael Taylor who is a Member of The Australian Institute of Geoscientists and has sufficient experience which is relevant to the style of mineralisation and type of deposit under consideration and to the activity which he is undertaking to qualify as Competent Person as defined in the JORC Code. Mr Taylor is a full-time employee of AIC Mines Limited. Mr Taylor consents to the inclusion in this report of the matters based on his information in the form and context in which it appears.



#### **P:** +61 (8) 6269 0110 **E:** info@aicmines.com.au **A:** A8, 435 Roberts Rd, Subiaco, WA, 6008

67

691 XPD

1%

www.aicmines.com.au



C. AND THE

-